

Cambridge IGCSE[™]

BIOLOGY 0610/12

Paper 1 Multiple Choice (Core)

October/November 2020

45 minutes

You must answer on the multiple choice answer sheet.

You will need: Multiple choice answer sheet

Soft clean eraser

Soft pencil (type B or HB is recommended)


INSTRUCTIONS

There are forty questions on this paper. Answer all questions.

- For each question there are four possible answers **A**, **B**, **C** and **D**. Choose the **one** you consider correct and record your choice in soft pencil on the multiple choice answer sheet.
- Follow the instructions on the multiple choice answer sheet.
- Write in soft pencil.
- Write your name, centre number and candidate number on the multiple choice answer sheet in the spaces provided unless this has been done for you.
- Do not use correction fluid.
- Do not write on any bar codes.
- You may use a calculator.

INFORMATION

- The total mark for this paper is 40.
- Each correct answer will score one mark. A mark will not be deducted for a wrong answer.
- Any rough working should be done on this question paper.



1	Which	process is	carried	out by	all	organisms?
---	-------	------------	---------	--------	-----	------------

- **A** growth
- **B** photosynthesis
- **C** sexual reproduction
- **D** transpiration

2 According to the binomial system, how should a human be named?

- A Homo Sapiens
- **B** Homo sapiens
- C homo Sapiens
- **D** homo sapiens

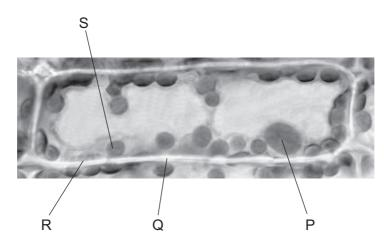
3 Some of the structures found in cells are listed:

- cytoplasm
- cell membrane
- cell wall
- chloroplast.

How many of these structures are found in the cells of **all** living organisms?

- **A** 1
- **B** 2
- **C** 3
- **D** 4

4 The photomicrograph shows a cell from a type of aquatic plant.



Which parts labelled on the photomicrograph indicate that this is a plant cell?

A Pand R

- **B** P and S
- **C** Q and R
- **D** Q and S

- **5** Which type of cell transports oxygen?
 - A ciliated
 - **B** nerve
 - C palisade mesophyll
 - **D** red blood
- 6 The cell shown in the diagram has been magnified 3000 times. The diagram is 21 mm wide.

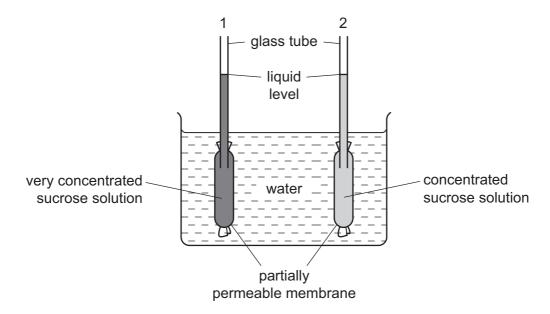


What is the actual diameter of the cell?

- **A** 21 mm
- **B** $\frac{21 \text{mm}}{3000}$
- \mathbf{C} 21 mm \times 3000
- **D** $\frac{3000}{21 \text{mm}}$
- 7 What are features of osmosis?

	diffusion is involved	requires cell walls	requires a partially permeable membrane	
Α	✓	×	✓	key
В	✓	x	x	✓= yes
С	x	✓	✓	x = no
D	x	✓	x	

8 The diagram shows apparatus which can be used to demonstrate osmosis.

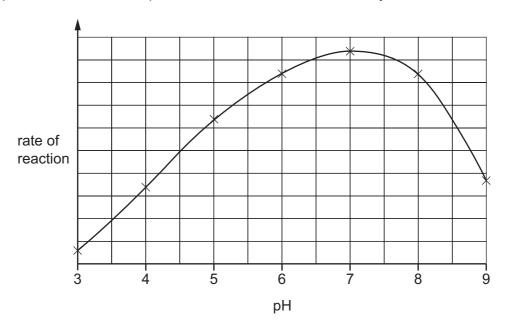


After one hour, what would happen to the liquid levels in the glass tubes?

	liquid level in tube 1	liquid level in tube 2
Α	falls	falls
В	falls	rises
С	rises	falls
D	rises	rises

- **9** Which substances are made by linking together glucose molecules only?
 - A cellulose, glycogen and starch
 - **B** fats, cellulose and proteins
 - **C** proteins, oils and glycogen
 - D starch, fats and oils

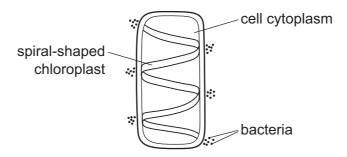
10 The graph shows the effect of pH on the rate of reaction of an enzyme.



What does the graph show?

- **A** The enzyme is destroyed at pH 9.
- **B** The enzyme works best at pH 6.
- **C** The rate of reaction halves as the pH changes from pH 5 to pH 7.
- **D** The rate of reaction is the same at pH 5 and pH 8.5.
- 11 What kind of molecule is an enzyme?
 - A fat
 - **B** glucose
 - **C** protein
 - **D** starch

12 The diagram shows a cell with groups of bacteria around its edge.

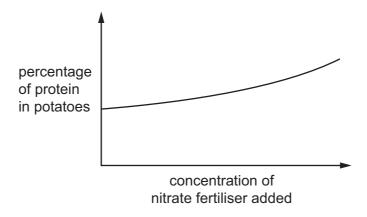


The bacteria move to areas of high oxygen concentration.

Which process in the cell causes the bacteria to form these groups?

- A digestion
- **B** photosynthesis
- **C** reproduction
- **D** respiration

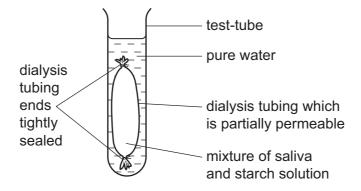
13 The graph shows how the percentage of protein found in potatoes was affected by the concentration of nitrate fertiliser added to the crop when it was growing.



These results suggest that greater concentrations of nitrate fertiliser allow the potatoes to make more

- A amino acids.
- B cellulose.
- C lipid.
- **D** starch.

- 14 Which stage of nutrition takes place when food molecules become part of a body cell?
 - A absorption
 - **B** assimilation
 - **C** digestion
 - **D** ingestion
- **15** The diagram shows the apparatus used in an experiment to demonstrate two processes that take place in the body.



After one hour, the water outside the dialysis tubing contained reducing sugars.

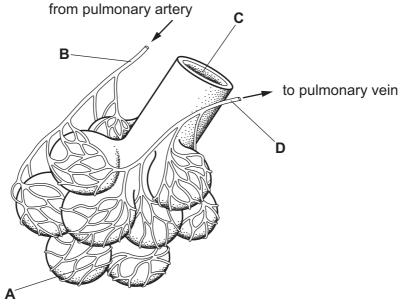
Which two processes are represented by this experiment?

- A absorption and digestion
- **B** absorption and egestion
- C digestion and egestion
- **D** digestion and ingestion
- 16 Which type of organism causes tooth decay?
 - A arachnid
 - **B** bacterium
 - **C** producer
 - **D** virus
- 17 In which order does water pass through these structures in a plant?
 - **A** mesophyll \rightarrow root hair \rightarrow xylem
 - **B** mesophyll \rightarrow xylem \rightarrow root hair
 - **C** root hair \rightarrow mesophyll \rightarrow xylem
 - **D** root hair \rightarrow xylem \rightarrow mesophyll

18	Wh	nat is a function of phloem?						
	A	transpo	rts minerals	to the roots				
	В	transports starch to the roots						
	С	transpo	rts sugar to	the roots				
	D	transpo	rts water to	the roots				
19	Wh	at ensure	es that bloo	d flows in one di	recti	on in the humar	n circ	culatory system?
	A	diffusion	of carbon	dioxide				
	В	diffusion	n of oxygen					
	С	thick wa	lled arteries	3				
	D	valves						
20	Sor	ne functi	ons of blood	d are listed.				
		1	antibody p	roduction				
		2 blood clotting						
		3 oxygen transport						
		4 phagocytosis						
	Wh	hat are functions of white blood cells?						
	A	1 and 2	В	1 and 4	С	2 and 3	D	3 and 4
21	Wh	ich is an	example of	a transmissible	dise	ase?		
	Α	coronar	y heart dise	ase due to eatin	ıg hi	gh fat food		
	В	cholera after drinking contaminated water						
	С	liver dar	nage due to	drinking alcoho	ol			
	D	lung car	ncer due to	inhaling tobacco	sm	oke		

22 The diagram shows some of the structures in a human lung.

Where is the carbon dioxide concentration highest?



- 23 What is produced during anaerobic respiration in muscles?
 - A carbon dioxide
 - **B** ethanol
 - C lactic acid
 - **D** water
- **24** The amount of urea in the blood increases as it passes through organ X.

What is organ X?

- A heart
- **B** kidney
- C liver
- **D** pancreas
- 25 Which structure contains relay neurones?
 - A gland
 - **B** muscle
 - C spinal cord
 - **D** synapse

26 A man injures his arm in an accident. Afterwards, he can move his hand but cannot feel objects touching his hand.

What could cause this?

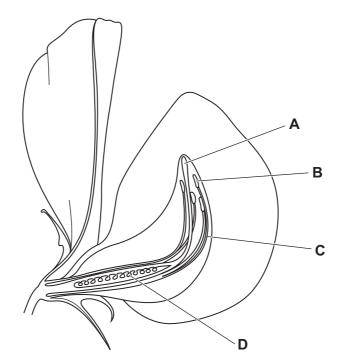
- **A** Both sensory and motor neurones are cut.
- **B** Effectors are damaged.
- C Motor neurones are cut.
- **D** Sensory neurones are cut.
- **27** What are the effects of adrenaline on the human body?

	breathing rate	pulse rate	size of pupils
Α	decreased	decreased	decreased
В	decreased	decreased	increased
С	increased	increased	decreased
D	increased	increased	increased

- 28 Which is the correct definition of a drug?
 - A a substance that affects or modifies chemical reactions in the body
 - B a substance that can have negative social implications
 - C a substance that can affect reaction times and self-control
 - D a substance that can kill bacteria

29 The diagram shows a flower cut in half.

Which structure receives the pollen nucleus during fertilisation?



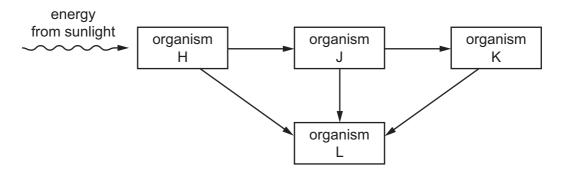
30 During childbirth, what must happen to the amniotic sac, cervix and the uterus wall?

	amniotic sac	cervix	uterus wall
Α	breaks	contracts	contracts
В	breaks	dilates	contracts
С	expands	contracts	relaxes
D	expands	dilates	relaxes

- 31 What is a barrier method of birth control?
 - A contraceptive pill
 - **B** diaphragm
 - C contraceptive implant
 - **D** vasectomy
- 32 Which is a correct description of mitosis?
 - A It produces genetically identical cells called gametes.
 - **B** It produces genetically identical cells for growth and repair.
 - **C** It produces genetically different cells for growth.
 - **D** It produces genetically different cells called gametes.

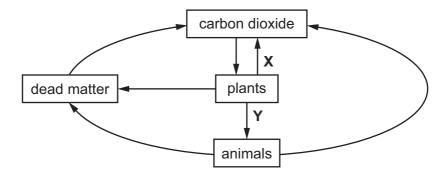
33		nich term is used to describe alleles that are always expressed when they are present in the notype?							
	A dominant								
	В	B heterozygous							
	С	homozygous							
	D	recessive							
34	Sor	ne human phenotypes are listed.							
		1 body mass							
		2 foot size							
		3 height							
		4 sex							
	Wh	ich features are examples of continuous variation?							
	Α	1, 2 and 3 B 1, 3 and 4 C 1 and 4 only D 2 and 3 only							
35	A fo	ood chain is shown.							
		potato plant $ ightarrow$ slug $ ightarrow$ hedgehog							
	Ву	which process is energy transferred from the slug to the hedgehog?							
	Α	egestion							
	В	excretion							
	С	ingestion							
	D	photosynthesis							

36 The diagram shows a food web.



What is organism L?

- A a carnivore
- B a decomposer
- C a herbivore
- D a producer
- **37** The diagram shows part of the carbon cycle.



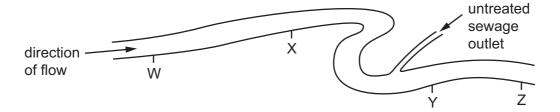
What do arrows **X** and **Y** represent?

- A decay and respiration
- **B** feeding and photosynthesis
- **C** photosynthesis and respiration
- D respiration and feeding
- **38** What can be used to reduce competition between crop plants and weeds?
 - A fertilisers
 - **B** herbicides
 - **C** insecticides
 - **D** pollinators

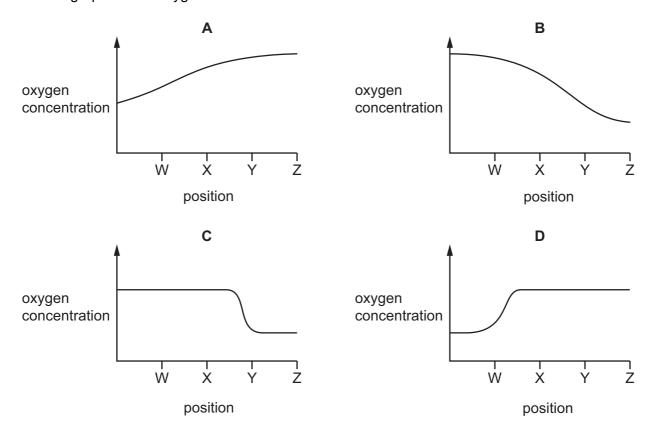
39 Large areas of forest are cut down in order to clear the land for other uses.

If the land is **not** replanted with trees or crops, what effect does this have on the atmosphere?

- A Carbon dioxide remains the same.
- B Carbon dioxide increases.
- C Oxygen increases.
- **D** Water vapour increases.
- **40** The diagram shows four positions on a river where water samples were taken.



Which graph shows oxygen concentrations in the river?



BLANK PAGE

BLANK PAGE

Permission to reproduce items where third-party owned material protected by copyright is included has been sought and cleared where possible. Every reasonable effort has been made by the publisher (UCLES) to trace copyright holders, but if any items requiring clearance have unwittingly been included, the publisher will be pleased to make amends at the earliest possible opportunity.

To avoid the issue of disclosure of answer-related information to candidates, all copyright acknowledgements are reproduced online in the Cambridge Assessment International Education Copyright Acknowledgements Booklet. This is produced for each series of examinations and is freely available to download at www.cambridgeinternational.org after the live examination series.

Cambridge Assessment International Education is part of the Cambridge Assessment Group. Cambridge Assessment is the brand name of the University of Cambridge Local Examinations Syndicate (UCLES), which itself is a department of the University of Cambridge.